

Title of Report:	Update on the Energy Management Strategy 2015 - 2025
Committee Report Submitted To:	ES Committee
Date of Meeting:	12th December 2023
For Decision or For Information	For Information
To be discussed In Committee ¥ES/NO	If YES, please identify which paragraph applies and insert below.

Linkage to Council Strategy (2021-25)	
Strategic Theme	Improvement and Innovation
Outcome	A sustainable, accessible environment
Lead Officer Head of Capital Works, Energy & Infrastructure	

Budgetary Considerations	
Cost of Proposal	£0k
Included in Current Year Estimates	YES/NO
Capital/Revenue	N/A
Code	N/A
Staffing Costs	N/A

Legal Considerations	
Input of Legal Services Required	YES /NO
Legal Opinion Obtained	YES /NO

Screening Requirements	Required for new or revised Policies, Plans, Strategies or Service Delivery Proposals.		
Section 75 Screening	Screening Completed:	Yes /No	Date:
	EQIA Required and Completed:	Yes /No	Date:
Rural Needs Assessment (RNA)	Screening Completed	Yes /No	Date:
	RNA Required and Completed:	Yes /No	Date:
Data Protection Impact	Screening Completed:	Yes /No	Date:
Assessment (DPIA)	DPIA Required and Completed:	Yes /No	Date:

1.0 <u>Purpose of Report</u>

1.1 To update Members on the progress of the 2015 -2025 Energy Management Strategy (EMS).

2.0 <u>Background</u>

- 2.1 Council has an Energy Management Strategy in place since 2018 and progress against the EMS has been reported as part of updates on individual actions at various junctures to various Environmental Services Committee meetings. The EMS contains 37 actions. The latest spreadsheet (May 2023) recording progress against each of the 37 actions:
 - 17 actions are noted as complete.
 - 5 actions are in the latter phases of a planned number of phases e.g., Action 19 phases 1-3 out of 4 complete.
 - Significant challenges and/or lack of dedicated funding have been noted in the spreadsheet against 13 actions.
 - 2 actions are not yet addressed.
 - There are no target dates in the Spreadsheet.

It is noted that some of the actions planned in the EMS have been impacted by new legislation and/or technological development meaning they are less relevant, no longer relevant or require adjustment. A copy of this spreadsheet is included in the appendix 1. A copy of the 2015-2025 Energy Management Strategy is included in Appendix 2.

3.0 <u>Recommendation</u>

3.1 It is recommended that Members note the evaluation / update of the EMS, which has been carried out and is attached (appendix 1).

It is further recommended that Members note the following;

- An audit on Energy Management & Climate Change was completed in May 2023, and was subsequently presented and adopted by the Audit Committee in June 2023. It noted that in addition to the largely mitigation actions identified in the EMS Council must consider and quantify what adaptation is required to help withstand and minimise the effects of climate change that are already affecting the Council district.
- Issue 2 Recommendation within the above adopted audit report states that "Council should put in place a plan to develop a Climate Emergency Strategy (CES). The CES should lay out a cohesive strategy on climate change initiatives for the coming years, what Council plans to do in terms of climate change mitigation and adaptation. The CES should be supported by more detailed and costed action plans".
- Members agreed to reinstate the CEF (May 2023) to bring updates and proposals for discussion and collaborate working with Members on

matters relating to climate change and possible actions required by Council in the delivery of its functions.

- The previous terms of reference (TOR) for the CEF is attached for ease of reference (appendix 3). In line with the above recommendation, the EMS shall now be amalgamated within the wider CES.
- It is anticipated to have the next CEF meeting in February 2024

CC&G EMS 2015-2025 Action Plan Matrix for Estates (December 2023)			
Action No.	Actions Description	Challenges impacting on action plans	
1	Energy Awareness Workshops - Provide targeting and monitoring (T&M) to inform, support and promote positive behaviour leading to efficiency changes - T&M Positive Energy Behaviour Programme	Design and Develop program in line with BEMS Condition Assessment and Upgrading. Age of Council energy infrastructure plant and equipment risks obsolescence and inefficiencies - Estates Asset Management plan to link with Energy Management Strategy for ensuring required investment is in place ahead off refurbishment, replacement and upgrading within the EMS Action Plan	Complete: and on-going solution required for BE failures/replacement an Management Strategy (⁷ exception analysis of his with a proposed terms of develop and implement: 2024. Energy Water Cor Council circa £600k - dou guidance document pac amongst key stakeholde
2	New Building Performance Specification	See figure 13 for excerpt demonstrating application of a specification for an existing/new Leisure Centre Facility - Annual Energy Consumption, Fabric Enhancements (design and technology), Systems Enhancements (life cycle technology and sustainability), Housekeeping Enhancements (sustainable behaviour change)	Complete: Operational I new builds confirmed by Adaptations (ENZA) repo more detail and after co Dec 23 Energy Managen
3	Provide robust data sets to enable deliverable strategy recommendations;	Managing Legacy Contracts and Utility Lease Issues, historical based data collection from monthly and quarterly invoices	Complete: - on-going da offers software scanning related data automatica new development going
4	Produce League Table to rank Council Estates using benchmarking with CIBSE Standards and DEC's (Buildings > 250m ²)	Completion of next round of DEC's and then analysis and review	Complete: On-going cert
5	Develop strategic relationships with Key Energy and Water suppliers to ensure Council Energy/Water Infrastructure needs are being met within the current contracts	Water Efficiency Pilot Program Opportunity with NIW	Complete: Several mode prior to COVID - NIW nov be re-established once to recommence Jan 24
6	Energy Efficiency Target & Monitoring – targeting most advantageous capital projects both from carbon reduction and business payback cost perspective	Linked with BEMS Condition Assessment and Robust data Collection	Complete: process now i included at early design of any capital project wh
7	Produce Low Carbon and Energy Management Guidelines and In House Technical Support for New Buildings/Systems to be included at Business Case, Feasibility, Design right through to Practical Completion Stages	Design and Develop Enhanced Energy Guidelines for CC&G Model Buildings derived from CIBSE, BSRIA, EI, BS benchmarking and standards	Complete: as per Net Zer
8	Development of Low Carbon Performance Specifications based on Energy Management Guidelines for New Buildings and Existing Building Upgrades - to be included at Feasibility and Design Stage and continuous support through to Practical Completion of Project	Design and Develop CC&G Models of Excellence based on Guidelines	Complete: as per Net Zer
9	Improving Energy Security – feasibility of back-up generators/CHP's and connections for Key Locations and Dedicated Refuge Centres	CHP/Renewable Generators connections	Complete: Residual Risks substantial overhaul and purpose and real risk if it generator connection in: temporary generator con proposed new facility or reasons Dec 17 and lease generator installed - CHF plan 2023 for replaceme
10	Competitive open Energy Tendering providing competitive fixed price over appropriate time frames for Gas and Electric Energy Consumption	Updating and Improving data for next 2 year round of 2016 Gas and Electric Framework for purchasing Energy - ISEM may impact positively on costs. BREXIT – Future impact on energy costs and energy security unknown, liquid fuels, natural gas and LPG costs could all escalate	Complete: Exemplary co tender specification, und year, circa £82M compet electric and 8 for gas.
11	Competitive Tendering for Oils that delivers competition on pricing and quality	Current Oils Purchase Framework costs additional excess off £25k pa -new oils contract required that encourages local competition. BREXIT – Future impact on energy costs and energy security unknown, liquid fuels, natural gas and LPG costs could all escalate. Still a high dependency on fossil fuel oils for heating, machinery and transport – 39% of total energy consumed by CC&G	Complete: On-going rene System April 2023 proce competitive purchasing
12	In-House Project Team with expertise & capability to develop fit for purpose energy solutions	Design and Develop CC&G Models of Excellence based on Guidelines	Complete: Recent turnov required of energy princ

Progress as at December 2023

ng, largest single identified T&M issue at JDLC is circa £1M mtce BEMS obsolesence, mech and elect equipment

and critical structural repairs - Targeted Energy Analysis and (TEAM) being progressed on a targeted monthly basis from histrocial bills. Current TEAM being upgraded and formalised s of reference for a Council-wide campaign - research, design, ntation plan being prepared for approval for planned roll out in Conservation Plan for Building during COVID Pandemic saved double - click icon below for document pack on a bespoke ack designed by Energy Officer and rolled out and updated der/managers during pandemic



al Net Zero building performance specification now agreed for all by Council March 22, existing estates, Energy Net Zero eport already submitted in Dec 22 and being resubmitted with consultations with other Councils for shared cost approach at ement Forum - updated report planned for Jan 24

data input into pivot tables - new finance system April 2023 ng of all utility invoices to extract required T&M energy water cally and provide exception reporting on a dashboard - this is a ng forward and builds on original action

rtification renewal each year

del report pilot building types completed at no cost to Council now faciltate this service with NI Consumer Council which is to e terms of reference and report type are agreed - target

w in place with Capital Projects Team that energy input is in stage right through to project completion and annual review where utilities consumptions or carbon emissions are involved

Zero above

Zero above

sks Registered: JDLC Oil CHP needs replaced with new until or and repair - highlighted risk since 2019 - CHP currently not fit for if it fails during an emergency/rescue event as their is no installed as per other sites - CLC no CHP at present but has a conection installed - not known if tested operationally on-going. RVLC - existing leased CHP shut down for safety ase contract expired 2021 - RVLC has a dedicated emergency CHP replacment outstanding and flagged up again in business ment

collaborative work by 7 Officers within LA's to design a new Inderake tender process in a volatile market place and deliver 2 petitive energy contracts during an energy crisis - 10 Councils for

enewal every year - Residual Risk Registered - new Finance becess needs to protect and not negate opportunities for ng centrally to maintain annual savings approx £25K

nover of Staff in Capital Projects translates into re-enforcement nciples at induction

13	In-House Energy and Water Financial Management Project Support for Business Cases	Design and Develop CC&G Models of Excellence based on Guidelines	Complete: Recent turnove required of energy princip
14	Collaboration with other Councils and Local Universities for future delivery options for Innovative Energy Schemes (EMF, QUB and UOU, EMEC)	Establish clear Terms of Reference for Energy Management Forum	Complete: Energy Officer development and delivery
15	Research and develop opportunities for Energy from Waste Projects (Micro AD Plants for Heat and Electric) for CC&G Largest Estates Energy Consumers	Restricted Connection (G59) from NIENetworks impacts on Business case	On-going challenge: Table LA's for collaboation on su limitation of no dedicated opportunities to meet clir
16	Research and develop opportunities for Energy from Waste Projects to feasibility stage e.g. large scale AD	Restricted Connection (G59) from NIENetworks impacts on Business case	On-going challenge: G59 r expensive
17	Research and develop Business Case opportunities for Energy Storage from CC&G Renewable Energy Generators	Rapid Development in Storage Technology will impact on cost reduction per kW storage (VA) - rapidly changing market place keep reviewing	On-going challenge: batte which presents difficult bu Leaders and we requested
18	Reduction in Energy Purchases via installation of renewable generation technology	Installation of renewable generation technology, now severely limited by no Heat or NIROCS support or funding - investigate other funding opportunities for research and development and funded pilot schemes. Develop innovative energy projects for renewable energy sources for both heat and electric - e.g. utilise our harbours and marinas for water sourced heat pumps, water turbines, tidal/wave generators	Complete: Phase 1 and Pl development: SPV capital to be tested to revisit and HEAT now being reviewed funding in NI for HEAT - Re funding resource to focus emergency challenges and
19	Reduction in Energy Consumption via technology changes - e.g. LED lighting upgrades	Feasibility studies underway, investment and installation underway	Phases 1, 2 and 3 complet Council planned for June 2
20	Condition and Life Cycle Assessment of all CC&G 25 no. Building Energy Management Systems (BEMS)	4 no. suppliers of current 25 no. BEMS systems with closed comms protocols, condition assessment underway	On-going: Major cost and risks again in June 22 and by Estates - Residual Risk should immediately be act being adopted which is ca delay in repairs cost an ad
21	Investigate feasibility of remote access for all 25 BEMS locations	Alignment with Item 20 and subsequent collaboration of review with IT Team/Estates to determine most economic, practical and secure option	Ongoing
22	Investigate feasibility of a remote single dashboard display for all BEMS locations	Alignment with Item 20 and subsequent collaboration of review with IT Team/Estates to determine most economic, practical and secure option	Ongoing
23	Reduction in Energy Consumption via remote T&M of 25 no. BEMS.	Alignment with Item 20 and subsequent collaboration of review with IT Team/Estates to determine most economic, practical and secure option	Ongoing
24	Investigate feasibility of Private Wire (Island Schemes) for Leisure Centres re Gas and Electricity, CHP, Solar Thermal and Solar PV for Leisure Centres	Securing partners in local willing to share cost of infrastructure development	On-going - Net Zero new b also high light opportuniti dedicated funding resourc climate emergency challed
25	Continued development of Coleraine Micro-grid including progressing to feasibility stage	Alignment with UOU et al and investment in feasibility stage	Not aware of any new fun severe limitation of no de opportunities to meet clin
26	On-going Traditional Lamp Replacement with LED on a Defect/Repairs basis	In addition to Item 19 when traditional lamps become defective consider cost benefit of LED replacements	
27	Key Council sites @ Riada House and Cloonavin, approved investment for emergency standby generator facilities connection	Design and Develop CC&G Generator connections that are future proofed for further CHP/Renewable Generators connections	Complete: Please see item
28	Post Project Evaluation of Capital Projects against agreed energy performance - measure and report on the delivery of actual energy efficiencies and reasons for any variances deviating from expected Project Design Targets	Completion of Items 7, 8, 12, 13	Complete: Recent turnove required of energy princip
29	Remote monitoring and enhanced BEMS incorporate into building designs to provide energy consumption data to integrate with T&M Positive Behaviour Change Programme – Council large sites agreed baseline for Energy/Water Efficient Consumption	BEMS Condition Assessment and review precludes	Complete and on-going ite with SLT and on-going imp determine costs for what going forward
30	Investigate feasibility of Bio-Fuel/BioGas Opportunities for Leisure Centre CHP's and other high energy users	Slow progress on NI/Ireland Bio-Fuel/Bio-Gas Market and Infrastructure Development by Central Governments	Complete and on-going: N or support schemes to fac central gov infrastructure electric, green hydrogen, on-going research and ag dedicated funding resourc climate emergency challe

over of Staff in Capital Projects translates into re-enforcement ciples at induction

er attended and supported 2 x thematic groups leading up to ery of the new NI Energy Strategy 2021 - on-going

bled again for May 2023 EMF agenda with a call out to other a such opportunities - Residual Risk Registered - severe ted funding resource to focus only on such Net Zero climate emergency challenges and funding opportunities 9 now obsolete and replaced with G99 process which is more

ttery technology cost reamons high with short service life t business case - CC&G invested £50k with Girona Project ted some creative thinking support but none was forth-coming

I Phase 2 completed, 19 SPV systems installed - New action for tal costs have fallen and opportunity arising and business cases and max out 12kW sites where 50kW was refused by NIEN. wed for all new builds under Net Zero standard - no central gov - Residual Risk Registered - severe limitation of no dedicated cus only on such Net Zero opportunities to meet climate and funding opportunities

lete: Phase 4 development underway with report item to the 23 for car parks LED upgrades

nd risk awareness raised and identified with BEMS obsolesence nd now on-going condition assessments and reports underway isk Registered - once obsolesence is identified in report it actioned with repairs/replacement - this is not the strategy s causing additional costs for energy for our Estates e.g. JDLC addtional £100k from Sept 22 to March 23

w builds may present opportunities and ENZA if approved may nities - Residual Risk Registered - severe limitation of no urce to focus only on such Net Zero opportunities to meet llenges and new funding opportunities

funding opportunities at present - Residual Risk Registered dedicated funding resource to focus only on such Net Zero climate emergency challenges and new funding opportunities

rocess now underway

em 9 for Residual Risk identified

over of Staff in Capital Projects translates into re-enforcement ciples at induction

; items 1, 20, 21, 22, 23 Risks of failure to deliver highlighted mpact and cost. Detailed surveys underway by Estates to at is required to ensure BEMS are functional and operational

S: NI 2050 Energy stategy has yet to confirm details of funding faciltiate investment to support new fuel sources - unsure of ure required to underpin competitive supply of net zero n, biomethane, biogas, HVO, synthetic renewable liquid fuels again Residual Risk Registered - severe limitation of no urce to focus only on such Net Zero opportunities to meet llenges and new funding opportunities

31	Review Increased waste inflows for improvements in energy recovery from Craigahulliar Landfill Site - determine if there is an associated increase in landfill biogas availability and energy from CHP Plant. Forecasting of future income through Annual Royalty Payments out to 2032	Independent Gas Assessment for Craigahulliar Landfill Site required	Complete: Report receive future Royalty Incomes - Revenues falling - current offered to buffer falling b supply but this was reject waiting on a new financal share of future royalty re
32	Strict Business Case and Commercial Financial Assessment required for any future renewables schemes after abolition of NIROCs support 31st March 2016 for NI Heat and 31st March for everything else	Installation of renewable generation technology, now severely limited by no Heat or NIROCS support or funding - investigate other funding opportunities for research and development and funded pilot schemes. Develop innovative energy projects for renewable energy sources for both heat and electric - e.g. utilise our harbours and marinas for water sourced heat pumps, water turbines, tidal/wave generators. Inevitable Carbon Tax threat in the future - will increased CCL charges be applicable to more energy supplies on a baseline scale in future?	obligations within the Clin across all Council function
33	Dedicated Emergency Rescue Centres have emergency electrical/heat generation equipment, generators and connections available	Investment for Emergency Generator Approved and Connections to key sites	As per item 9 above: Resi unit or substantial overha fit for purpose and real ri generator connection ins temporary generator con proposed new facility on- reasons Dec 17 and lease generator installed - CHP plan 2023 for replacemer
34	Publish Estates DEC's results on Council Web page with quarterly updates on Energy Consumption for Energy Awareness Campaign	Design and Develop Web Page and Energy Campaign	Not yet complete: In prog
35	Update Capital Programme and bring awareness to secure integration within Capital Programme on Energy Projects	Provide Outline Business Case	On-going basis project by
36	Collaborate with Funding Manager to identify, source and secure funding within the UK and Europe	Collaborate with Funding Team for energy awareness	Residual Risk Registered - only on such Net Zero op funding opportunities
37	Integrate and harmonise awareness of strategic direction with Fleet	Collaborate with Fleet Manager on transport objectives for energy awareness	New Fleet Manager appo hydrotreated vegetable c costs and carbon savings

ived Aug 17, review on-going wrt to CELtd proving impact of s - existing landfill gas volumes reducing with impact on Royalty ently circa £100k due to expensive energy market - CELTd g biogas supply from site with their own external biomethane ected as it was outside scope of current contract and Council cal evaluation/offer from CELtd for new land required and revenues for CC&G

Energy Strategy 2021, Climate Act NI 2022, Climate Emergency. nt of CEF and review necessary resource to meet the Climate Change Act NI 2022 regarding the statutory reporting cions.

esidual Risks Registered: JDLC Oil CHP needs replaced with new rhaul and repair - highlighted risk since 2019 - CHP currently not I risk if it fails during an emergency/rescue event as their is no installed as per other sites - CLC no CHP at present but has a conection installed - not known if tested operationally on-going. RVLC - existing leased CHP shut down for safety use contract expired 2021 - RVLC has a dedicated emergency HP replacment outstanding and flagged up again in business nent

rogress

by project

ed - severe limitation of no dedicated funding resource to focus opportunities to meet climate emergency challenges and new

pointed in 2023 - Fleet Manager has commenced a pilot trial of e oil (HVO) sometimes known as renewable diesel to determine gs for fleet.



Energy Management Strategy (EMS)

The need for an EMS for Causeway Coast and Glens Borough Council 2015 - 2025

John Richardson Head of Capital Works Energy and Infrastructure



Table of Contents

Energy Management Strategy (EMS)	1
The need for an EMS for Causeway Coast and Glens Borough Council 2015 - 2025	1
Table of Figures	3
List of Abbreviations	4
Executive Summary and Introduction	6
1: Corporate Responsibility	8
1.1 NI Legislation	9
1.11 The Northern Ireland (Miscellaneous Provisions) Act 2006.	9
1.12 The Strategic Energy Framework (SEF) was endorsed by the Assembly in 2010	9
1.13 NI Greenhouse Gas Emissions Reduction Action Plan	9
1.14 The NI Waste Management Strategy 2013 (NIWMS)	9
1.2: National/International Legislation1	1
1.21The Climate Change Act 20081	1
1.22 The EU Renewable Energy Directive 2009 (EU: RED)1	1
1.3: Council Reputation1	3
2: Where we consume energy?1	5
2.1 Annual Energy Consumption and Cost1	5
2.2 Fossil Fuel Energy1	7
2.3 Renewable Energy Types and Sources18	8
Conclusions from Figures 7, 8 & 918	8
Conclusions from Figures 10 & 1118	8
3: Risks and Impacts2	1
3.1 Financial - Climate Change Levy (CCL)2	1
4: Action Plans2	5
Action Plan Matrix for Facilities	C
Transport/Fleet Considerations and Objectives	2
Table 1: Council Fleet summarised in licence categories. 32	2
Table 2: 2018 Transport Strategy Objectives and Considerations	4



Table of Figures

Figure 1 Why Council needs an Energy Management Strategy	7
Figure 2 NI Legislation Organigraph	8
Figure 3 DfE (DETI) NI Heat and Electricity Targets superimposed on Targets for Council Renewab	ole
Energy Consumption	10
Figure 4 National and International Legislation Organigraph	11
Figure 5 NI CO ₂ Targets superimposed on Target for Council CO ₂ Emissions	12
Figure 6 Processes that impact on Council Reputation	13
Figure 7 The percentage of energy consumed by each Council Department	15
Figure 8 Council Annual Cost of Energy Consumption – Type and % of Total	16
Figure 9 Annual Cost of the 8 main Energy Consumption Types	17
Figure 10 Department Annual MWh, Heating Energy, Electrical Energy, Transport (includes Grey	
Fleet) and Machinery Oils Energy Purchased	19
Figure 11 Department Annual Costs for Heating, Electrical, Transport and Machinery Oils	20
Figure 12 Actual and Forecast CCL Expenditure on Energy Purchases 2015-2020	23
Figure 13 Excerpt of Council Action Plan Matrix for Estates in EMS	31



List of Abbreviations

AD	Anaerobic digestion - is a collection of processes by which micro-organisms break down biodegradable material in the absence of oxygen. The process is used for industrial or domestic purposes to manage waste or to produce fuels.
BEMS	Building Energy Management Systems monitor and control services such as heating, ventilation and air-conditioning, ensuring the building operates at maximum levels of efficiency and removing wasted energy usage and associated costs. The optimal level of efficiency is achieved by continuously maintaining the correct balance between operating requirements, external and internal environmental conditions, and energy usage
Bio-Fuel	Fuel Produced from a biological process such as agriculture or anaerobic digestion as opposed to fuel produced by geological processes in the formation of fossil fuels
CCL	Climate Change Levy
СНР	Combined Heat and Power - cogeneration in the use of a heat engine to generate both electricity and useful heat - heat engine typically fuelled by natural gas or diesel fuel
CNG	Compressed Natural Gas (mainly composed off methane gas compressed and stored at high pressure 2900-3600 pounds per square inch - to less than 1% of the volume it occupies at standard atmospheric pressure)
CO2	Carbon Dioxide Gas
DEC	Display Energy Certificate
DECC	Department of Energy and Climate Change
DERV	Diesel Oil for Road Vehicles (original acronym was Diesel Engined Road Vehicles)
DETI	Department of Enterprise, Trade and Investment
DfE	Department for the Economy
DoF	Department of Finance
EMS	Energy Management Strategy
EU:RED	European Union Renewable Energy Directive 2009
EV	Electric Vehicle
Grey Fleet	Any vehicles that do not belong to the Council, but which are used for business travel. This might include a vehicle purchased via an employee ownership scheme, a privately rented vehicle or a vehicle privately owned by an employee
G59	G59 is the regulation surrounding the connection of any form of generator device to run 'in parallel' or 'synchronised' with the mains electrical utility grid (National Grid). This is relevant for all power generation, including combined heat and power units greater than 16A per phase. For anything below this the Engineering recommendation G83/1-1 applies.



G83	G83 is the regulation surrounding the connection of any form of generator device to
	run 'in parallel' or 'synchronised' with the mains electrical utility grid (National Grid). The generating unit (or the aggregation of generating units if there are more than
	one) have a capacity of 16A per phase or less, and is it connected at low voltage.
	Three phase—generation capacity of 11.04kW or smaller and connected at 400V.
	Single Phase—generation capacity of 3.68kW or smaller and connected at 230V
J	Joule - Unit of Energy
kg	Kilogram = 1000 grams = 2.2 lbs
kV	Kilovolt = 1000 Volts
kW	Kilo Watt = 1000 Watts - Unit of Power - 1 kW is approx. 1.34 horsepower, a small
	electric heater with 1 heating element can use 1.0 kilowatt)
kWh	Kilo Watt Hour - Unit of Energy
LED	White light-emitting diode lamp - high electrical efficient lamp (300 lumens per watt
	of electricity, can last up to 100,000 hours)
LNG	Liquified Natural Gas (natural gas that has been converted and cooled into liquid
	form @ 1/600th of the volume of natural gas at atmospheric pressure, -162 Deg C, 4
	psi)
LPG	Liquified Petroleum Gas (Propane or Butane)
lm	Lumen - measure of luminous flux which is a measure of the total quality of visible
	light emitted by a source e.g. a LED Lamp
LV	Low Voltage - refers to NI Low Voltage network < 11 kV
m3	Cubic Meter = 1000 litres = 220 gallons
M&E	Mechanical and Electrical
MWh	Mega Watt Hour - 1 MWh = 1000 kWh
NIROCS	Northern Ireland Renewables Obligation Certificates are issued to operators of
	accredited stations for the electricity they generate in kWhs
NIWMS	Ni Waste Management Strategy
PHEV	Plug-in Hybrid Vehicle
RHI	Renewable Heat Incentive - payment system for the generation of heat from
	renewable sources
SEF	Strategic Energy Framework
T&M	Target and Monitoring
Tonne (t)	1000 kilograms
Watt	Unit of Power (1 Watt = 1 Joule per second - this is the rate of energy transfer)



Executive Summary and Introduction

As part of the Review of Public Administration (RPA), Moyle, Coleraine, Ballymoney and Limavady Councils amalgamated to form Causeway Coast and Glens Borough Council in 2015.

This new Borough Council annually consumes circa;

35,413 MWhs of energy,

128,076m³ of water,

And produces 9,262 tonnes of Carbon Dioxide emissions.

The 2015/16 financial year baseline cost for energy, water and sewage is circa £2,453,321.50.

Causeway Coast and Glens Borough Council Energy Management Strategy (EMS) will set direction and sign post energy management best practice within a structured management plan including;

- Highlight Awareness
- Highlight where we consume energy
- The effects this energy and water consumption has on the environment
- How energy consumption impacts each of the different service areas
- Organisational opportunities and challenges convergence has provided from an energy perspective
- The potential impacts for Council with Environmental Legislation and other Obligations
- The potential risks for Energy Security
- Action planning to reduce carbon emissions
- Highlight and sign post technology opportunities
- Highlight and sign post energy efficiency opportunities

Energy management is essential in order to control energy costs, be compliant with legislation and enhance the reputation of the Council. Figure 1 process organigraph summarises why Council needs an Energy Management Strategy.





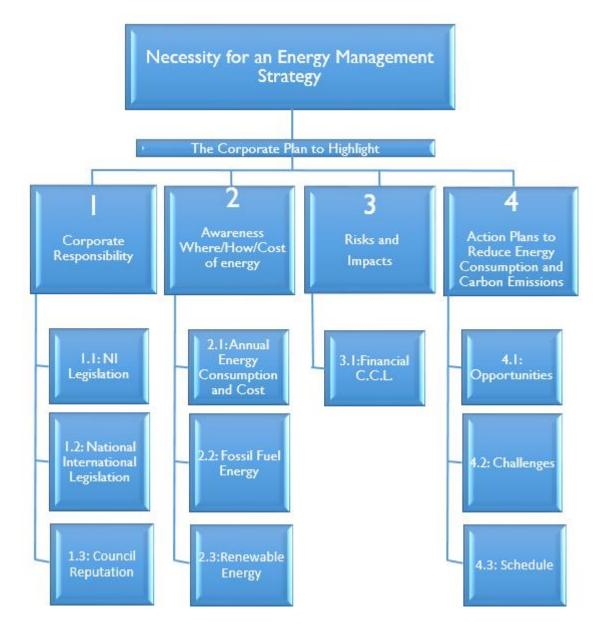


Figure 1 Why Council needs an Energy Management Strategy



1: Corporate Responsibility



Council provides leadership on many sustainable issues across the Community and is a Regulator within Building Control to ensure low energy adherence with new developments and thus it is essential to lead by example.

In addition to having responsibility for Corporate Leadership, legislation with Central Government is significant and can be summarised below in Figure 2 organigraph.

The following three sections summarise these responsibilities.

NI Legislation, summarised in process organigraph Figure 2,

National/European Legislation, summarised in process organigraph Figure 5

Council Reputation, summarised in process organigraph Figure 6

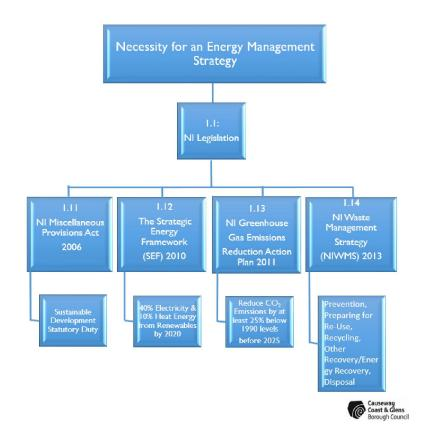


Figure 2 NI Legislation Organigraph



1.1 NI Legislation

9

The following local legislation impacts on NI Central Government targets for NI as a whole unless specified for Council.

1.11 The Northern Ireland (Miscellaneous Provisions) Act 2006.

A "Sustainable Development Statutory Duty" came into effect for Councils in N. Ireland as a result of this legislation. The Act states that:

"A public authority must, in exercising its functions, act in a way it considers best calculated to contribute to the achievement of sustainable development in N. Ireland"

The Northern Ireland Assembly has responsibility for Energy Policy. Department for the Economy (DfE) and Department of Agriculture, Environment & Rural Affairs (DAERA) – DfE (DETI) works alongside the DAERA (DOE) to achieve a cohesive plan for Energy, CO₂ and Waste management through the legislation summarised below:

Renewable Energy/Decarbonisation/Waste Management Legislation

1.12 The Strategic Energy Framework (SEF) was endorsed by the Assembly in 2010.

Figure 3 illustrates the DETI NI agreed targets for 40% of Electricity and 10% of Heat Energy in N. Ireland as a whole to be provided from Renewable sources by 2020. This is not a statutory requirement.

1.13 NI Greenhouse Gas Emissions Reduction Action Plan

Figure 3 also illustrates the NI Greenhouse Gas Emissions Reduction Action Plan endorsed by the Assembly in Feb 2011 which set a target to reduce CO₂ Emissions by at least 25% below 1990 levels before 2025.

1.14 The NI Waste Management Strategy 2013 (NIWMS)

This is the most recent DAREA (DOE) policy lists "Preparing for re-use" above Recycling in a new waste management hierarchy which reads as: Prevention, Preparing for re-use, Recycling, Other recovery/Energy recovery, Disposal.



Central Government Renewable Energy Targets for NI, SEF 2020 and EU:RED 2020 superimposed on Council Baseline Energy Consumption for each Energy Type

	Current MWh 12,870	to Council should we decide Government Targets for Co Consuming Facilities		£	Council Current		
Council	_	2020 EU: RED would require a 0	Council investment of	5,826,692.73	MWh		
Current MWh		2020 SEF would require a Council investment of		5,713,596.38	9,603		
SEF Target MWh		EU:RED	Council Current MWh 4,031				
EU:RED Target		Target SEF MWh Target	1 1 1 1 1 1 1 1 1 1 1 1 1 1 1 1 1 1 1	EF rget		EU:RED Target	
MWh 1,186		1,930 MWh 1,287	Constanting and Constanting an	Wh 03		MWh 1,440	
ELECTRICITY	NA	TURAL GAS	OIL AND LPG USED FOR HEA	nine parts	DERV AND FU	UEL OILS FOR VEHICL	

The EU Renewable Energy Directive 2009 (RED) set a target for 15% of all energy used across The Strategic Energy Framework (SEF) was endorsed by the Assembly in 2010. DETI set targets for 40% of Electricity and 10% of Heat Energy in N. Ireland to be provided

DETI set targets for 40% of Electricity and 10% of Heat Energy in N. Ireland to be provided from Renewable sources by 2020.

Figure 3 DfE (DETI) NI Heat and Electricity Targets superimposed on Targets for Council Renewable Energy Consumption



1.2: National/International Legislation

The following section describes the National and European/International Legislation impacts on NI Central Government targets for NI as a whole unless where specified a target for Council compliance.

1.21The Climate Change Act 2008 commits UK Government to Reducing Carbon Dioxide (CO₂) emissions by 80% from 1990 levels before 2050 Fig 5. The annual tonnes of CO₂ that Council currently emits is aligned against the Northern Ireland emission targets (Section 1.13).

1.22 The EU Renewable Energy Directive 2009 (EU: RED) set a target for 15% of all energy used across the UK to come from renewable sources by 2020. This alignment against Council current consumption of all energy types is also illustrated in Fig 3.

Central Government at Westminster has agreed a number of ambitious targets for the UK as a whole with the EU Parliament and at International Climate Change Summits. The Department of Energy and Climate Change (DECC) became part of Department for Business, Energy and Industrial Strategy on 14th July 2016 and is responsible for Legislating to ensure these are met.

Figure 4 summarises in a process organigraph the National/European Legislation. Figure 5 describes the NI CO_2 Targets superimposed on a non-enforceable target for Council CO_2 Emissions. The summary table included in Figure 5 describes the theoretical cost of Council implementing the Central Government commitments / targets for CO_2 and renewables for the Council top 15 highest energy consumption facilities.

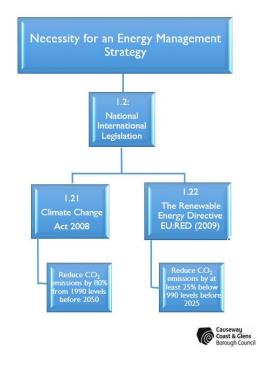
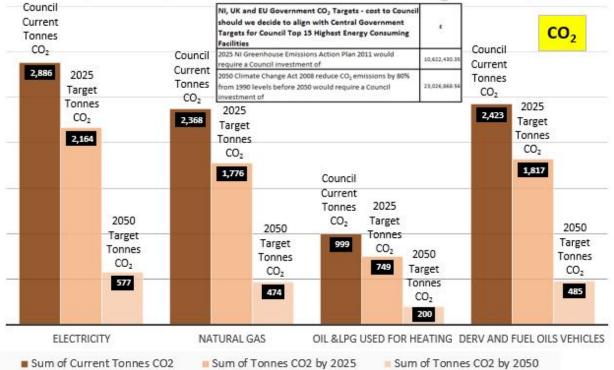


Figure 4 National and International Legislation Organigraph



NI Central Government 2025 and 2050 CO2 Emissions Target

Tonnes superimposed on Council Baseline CO2 Emissions



The NI Greenhouse Gas Emissions Reduction Action Plan endorsed by the Assembly in Feb 2011 set a target to reduce CO2 Emissions by at least 25% below 1990 levels before 2025*.

The Climate Change Act 2008 commits UK Government to Reducing Carbon Dioxide (CO2) emissions by 80% from 1990 levels before 2050*.

Figure 5 NI CO₂ Targets superimposed on Target for Council CO₂ Emissions



1.3: Council Reputation

Figure 6 below summarises the processes that directly impact on the Reputation of Council.



Figure 6 Processes that impact on Council Reputation

1.31: Building Control Standards

The core functions of the Council Building Control Service are to:

- Ensure the Health, Safety, Welfare and Convenience of people in and around buildings
- Further the conservation of Fuel and Power
- Protect and enhance the Environment
- Promote sustainable development

This is currently achieved by consistent administration and enforcement of the Building Regulations (NI) 2012 (specifically Part F, Regulations 38 – 47, guidance contained in Technical Booklets F1 and F2) and allied legislation such as the Energy Performance of Buildings (Certificates & Inspections) Regulations (Northern Ireland) 2008, amended 2009 and 2013. Part F implements Articles 3 to 6 of Directive 2002/91/EC of the European Parliament and of the Council of 16 December 2002 on the Energy Performance of Buildings Directive.



1.32: Planning Standards

The Council Planning Department makes sure the right things are built in the right places, be it houses, shops, parks, community centres or energy plants. In addition, Planning shapes and improves the character, look and feel of the places where we all live, work or visit.

The Planning Department also has responsibility for preparing planning policy on renewable energy development including, among other types of development, wind turbines and solar farms.

1.33: Energy Performance of Building Regulations (NI) 2014 (EPB Regulations)

The Energy Performance of Building' (Certificate and Inspections) (Amendment) Regulations (Northern Ireland) 2014 were made on 24th February 2014 to respond to outstanding requirements of the (recast) Directive on the Energy Performance of Buildings 2012/31/EU.

The Department of Finance (DoF) is responsible for measures in Northern Ireland to improve the energy efficiency of buildings, including requiring:

energy performance certificates for properties which provide A-G efficiency ratings and recommendations for improvement

public buildings to display energy certificates for properties which provide A-G efficiency ratings and recommendations for improvement

inspections for air conditioning systems

Large public buildings must also display an energy performance certificate, known as Display Energy Certificates (DEC).

Display Energy Certificates (DECs) show the actual energy usage of public buildings (the Operational Rating) and allow the public to see the energy efficiency of a building. This is based on the energy consumption of the building as recorded by gas, electricity and other meters. The DEC should be displayed at all times in a prominent place clearly visible to the public.

DECs are only required for buildings that have a total useful floor area of more than 250m² that are occupied by a public authority or an institution providing a public service to a large number of people, and are frequently visited by members of the public. DECs are valid for one year. The accompanying Advisory Report is valid for 7 years.

Where a building is partly occupied by a public authority or a relevant institution, the authority or institution is responsible for displaying a DEC and having a valid Advisory Report. Other private organisations occupying the building, irrespective of the size they occupy, do not need to display a DEC.





2.1 Annual Energy Consumption and Cost

Council consumes energy of various types and from different sources. Figure 7 describes the percentage of energy consumed by each Council Department and the subsequent breakdown of where the majority of that energy is consumed within each Department.

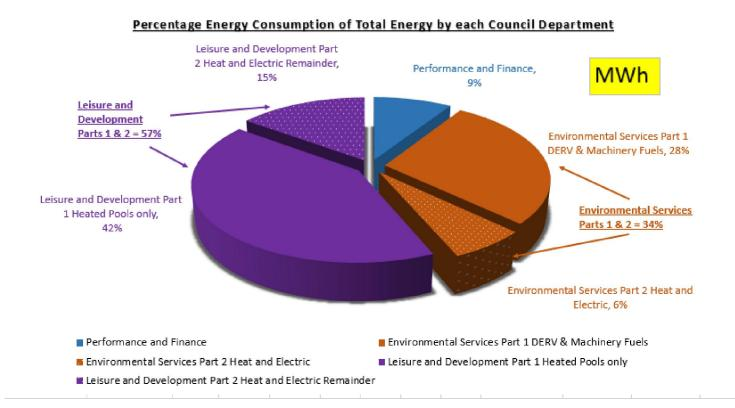


Figure 7 The percentage of energy consumed by each Council Department



This energy consumption can be further broken down into 8 main energy groupings as shown in Fig. 8 below. The annual cost of each of these energy grouping is shown individually in Fig. 9.

All the various forms of Energy have been converted into a common energy unit, Megawatt Hours, MWh. (Unit of energy equivalent to one kilowatt (1kW) of power expended for one hour (1h) of time = 1 kWh. 1,000kWh = 1 MWh.)

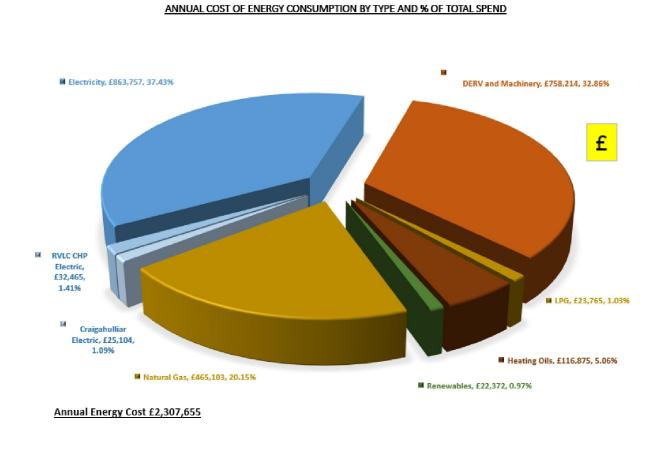


Figure 8 Council Annual Cost of Energy Consumption – Type and % of Total



COUNCIL ANNUAL ENERGY CONSUMPTION (MWH) BY TYPE AND % OF TOTAL USE

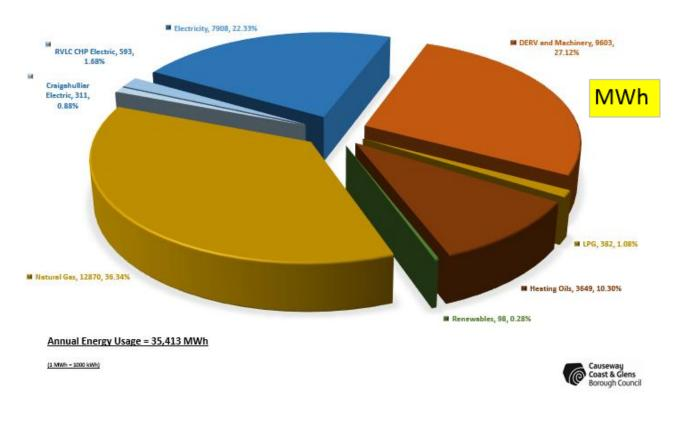


Figure 9 Annual Cost of the 8 main Energy Consumption Types

2.2 Fossil Fuel Energy

The main energy types and sources that Council consume are described as follows;

Electricity – Imported from Energy Company

Heating – Natural Gas, Kerosene, Gas Oil (red diesel), Liquefied Petroleum Gas (LPG)

Electricity and Heat from Combined Heat and Power (CHP) Systems – 2 no. systems, 1 no. natural gas fired and 1 no. Gas Oil fired

Electricity from Landfill Gas – Joint venture between Council and Craigahulliar Energy Limited

Transport – Diesel Oil for Council Road Vehicles (DERV) and Gas Oil for Council Machinery

Grey Fleet – Fuel for vehicles that do not belong to the Council, but which are used for business travel.

17



2.3 Renewable Energy Types and Sources

The main renewable energy sources that Council currently use are summarised as follows;

Renewable Electricity from Solar PV Generators – 17 no. roof mounted solar PV generators installed across Borough

Renewable Heat from Ground Sourced Heat Pump – 1 no.

Renewable Heat from Solar Thermal Systems – 4 no. roof mounted systems installed

Figure 10 and Figure 11 provide a summary of the Purchased Annual Energy consumed by type and cost for each Council Department.

Conclusions from Figures 7, 8 & 9

It is important to note from the previous figures the following observations:

- That 68%, 11,428 MWhs, of the Total Leisure and Development Directorate Energy purchased is consumed by the 5 centres with pools, (RVLC, CLC, JDLC, Benone Tourist Complex & Waterworld)
- This equates to a cost of £646,226, which represents 59% of the Total L&D Energy Consumption Cost Total of £1,094,896.00
- That 74% of the Environmental Services Energy used is due to transport DERV consumption
- This equates to a cost of £734,613, which represents 83% of the Total ES Energy Consumption Cost Total of £887,797.00

Conclusions from Figures 10 & 11

It is important to note from the following figures the following observations:

- The Grey Fleet adds significant energy consumption (658MWh) and expenditure (£251k) on fossil fuel used by Council in addition to the fossil fuel used by Council Owned Vehicles and Machinery
- The Grey Fleet Fossil Fuel Energy Consumption is equivalent to the annual electrical energy used to operate one of Council's Leisure centres with a pool
- The Grey Fleet Mileage Payments exceed the annual cost of all energy (£200-220K) to operate one of Council's Leisure centres with a pool for both the heat and electric

Section 4 describes objectives and considerations relating to Transport which include options for reducing cost and improving the efficiency of the Grey Fleet



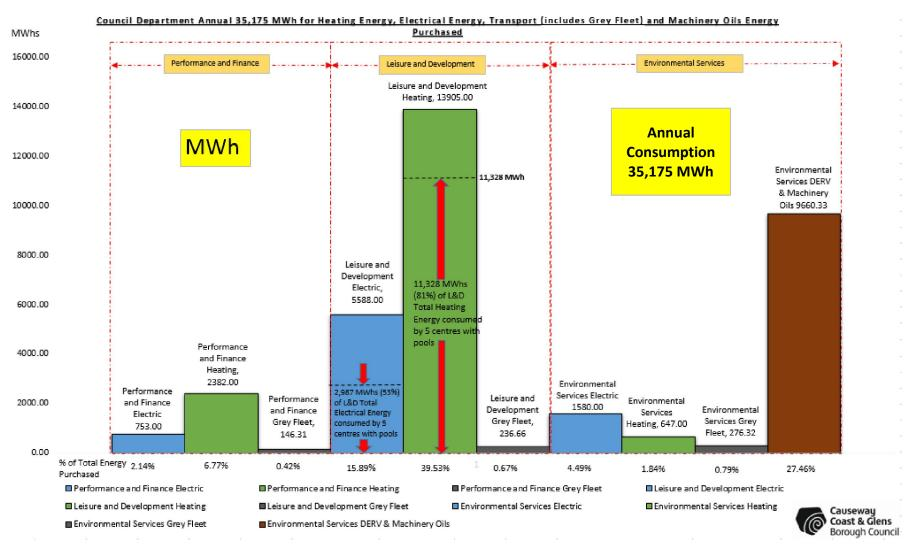


Figure 10 Department Annual MWh, Heating Energy, Electrical Energy, Transport (includes Grey Fleet) and Machinery Oils Energy Purchased



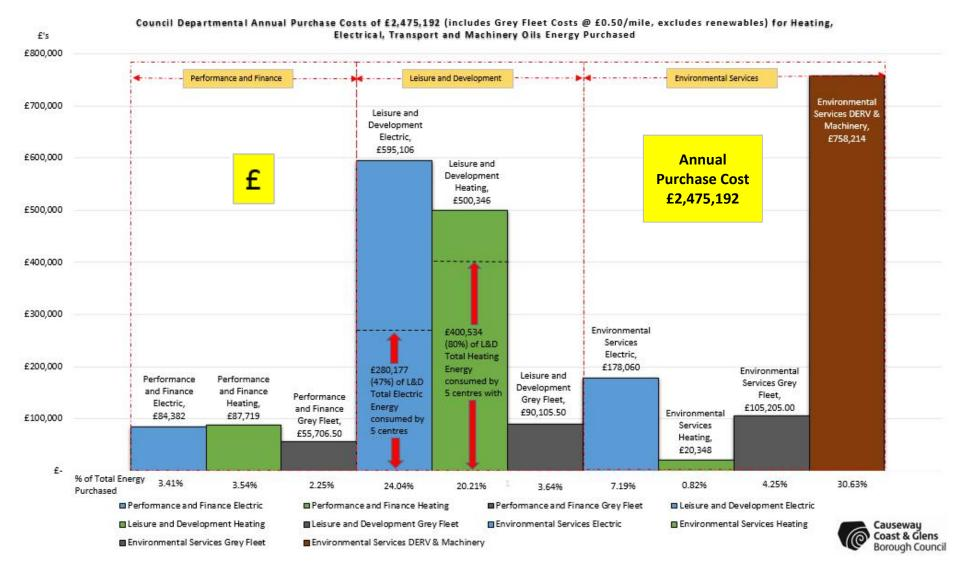


Figure 11 Department Annual Costs for Heating, Electrical, Transport and Machinery Oils



3: Risks and Impacts 3



Council has many external risks and impacts which it cannot directly control, such as;

- The risk of instability in the cost of Energy impacting operating costs
- The risk of security for Energy Supplies
- Impact of Brexit on domestic Energy Policy, supplies cost risks, UK becoming a taker of energy policy rather than setting energy policy
- Existing and new Energy Interconnectors between UK and Europe
- Climate change and pollution targets double lock will disappear with EU Legislation
- The effects of the sharp decline in "cheap" Fossil Fuel sources
- Future Energy Security due to a lack of "home grown" Renewable Energy sources
- Sustainability/Protection of the Environment for future generations
- The local effects of Climate Change/Global Warming and Conference of the Parties (COP21) update on energy efficiency and Greenhouse Gas (GHG) emission targets
- Penalty driven legislation

One of the external risks that Council can have a direct impact on is the financial impact of the Climate Change Levy on the purchase of energy. This section describes the current financial impact this levy has on energy purchases and how targeting selected renewable and tax exempt technologies for providing energy can reduce this risk.

3.1 Financial - Climate Change Levy (CCL)

This Levy (tax) was introduced some years ago, 1st April 2001, to incentivise Energy Efficiency by "end users" and drive industrial innovation towards Renewable Power generation or Heating technologies such as Wind/Solar Power Generation, Low Energy Lighting and Condensing Oil/Gas Boilers.

CCL is a direct tax paid by an "Energy Supplier" to HMRC. It is added to any bills for Energy that has not come from a Renewable Source. At present Council pays CCL on the Electricity and Natural Gas supply contracts and on some of its LPG sites*. This tax cost Council £40,557.18 in 2015/16, see below. (*with storage tanks greater than 4000 litres)

HMRC CCL Guidance in May 2016 advised that the main rates for CCL will continue to increase year on year. By financial year 2019, Electric CCL will be 0.847p/kWh, which represents a 53% increase. Natural Gas CCL will be 0.339p/kWh, which represents a 75.65% increase.

Climate Change Levy (CCL) Exemptions for electricity generated from a renewable source and approved cogeneration schemes ceased in the 8th July 2015 budget with effect from 1st August 2015. In 2015/16 CCL rates were as follows; (1/4/15 to 31/3/16)

Electricity	0.554p/kWh
Gas	0.193p/kWh
LPG	1.24p/kg



In 2015/16 CC&G expenditure in CCL charges amounted to a total off £40,557.18 divided into the following qualifying categories

Electricity	£23,179.00
Gas	£17,323.83
LPG	£54.34

In 2016/17 CCL rates increased and were as follows;

Electricity	0.559p/kWh
Gas	0.195p/kWh
LPG	1.304p/kg

In 2016/17 CC&G expenditure in CCL charges increased to a total off £56,322.18 divided into the following categories

Electricity	£37,357.07
Gas	£18,929.78
LPG	£35.33 (less LPG deliveries in excess of 4000 Litres purchased in financial year)

Based on the published main rates of CCL and assuming energy consumption remaining constant by 2019/20 financial year the CC&G Council expenditure on CCL is forecasted at £97,565.73 per annum. This figure represents a significant incentive to improve energy efficiency in Estates Properties for both heating and power. Figure 12 illustrates the actual and forecast annual CCL expenditures, 2015-2020.



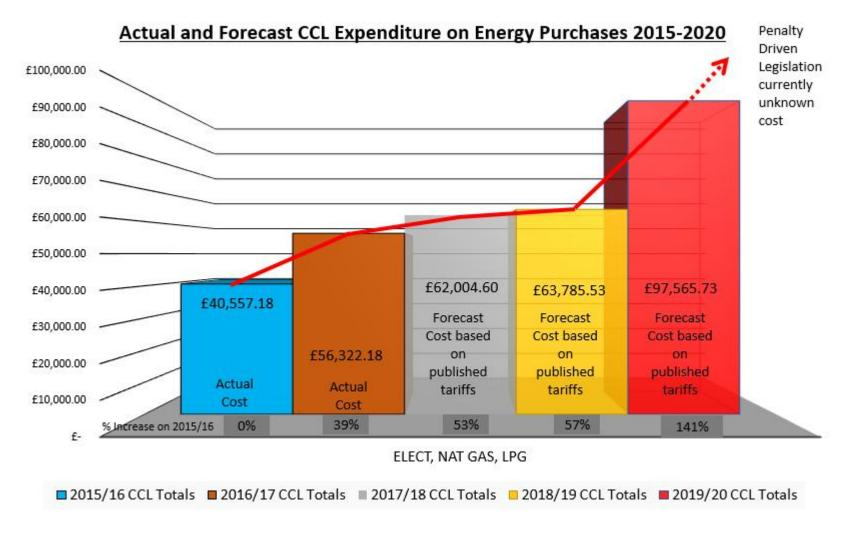


Figure 12 Actual and Forecast CCL Expenditure on Energy Purchases 2015-2020



In 2016 the Treasury abolished the Carbon Reduction Commitment (CRC) scheme from the end of the 2018/19 compliance year. Whilst this legislation did not impact upon Council due to legacy organisational sizes, it could have had a significant financial impact on CC&G Council. However, the Climate Change Levy (CCL), will increase year on year to a £57k increase by 2019/20 from the 2015/16 baseline of £41k as previously described in attached figure 12.

Central Governments (within the UK and beyond) are committed to reducing carbon emissions which will inevitably increase penalty driven legislation via CCL or by other means (as opposed to the now defunct CRC Scheme) to incentivise local authorities. It is essential to have an incremental approach to reduce the impact of such legislation both from a financial and logistical perspective.

As previously mentioned, Council have already approved renewable and energy efficient schemes in the period 2015-17, namely Solar PV installations and introducing LED lighting to many facilities across the Borough.

Each one of these provides small real savings for Council by not having to purchase additional energy and therefore reduces the potential for CCL tax or reducing the risk of other penalty driven legislation with reduced energy cost. It is important that this incremental approach continues to alleviate large adverse costs later.

Having established the statistical information of where and how Council consumes energy the EMS signposts an action plan;

Increases awareness and incentives

- to reduce energy consumption
- to reduce carbon emissions
- highlight the improvements in efficiency.

Note all investment decisions will be brought to Council on an individual basis with the associated business cases for individual project approval.



4: Action Plans



Action plans represent to the main focus of this strategy with the main objectives of elevating and communicating awareness of the importance of energy management. This section describes the opportunities and challenges that are current and actionable moving forward. Where practicable and within local Council control, these will be addressed in the Energy Management Strategy Action Planning Phase and are summarised as follows;

	CC&G EMS Ac	tion Plan Matrix for Estate (Jan 18)	
Action No.	Actions Description	Challenges impacting on action plans	Estimated Timeline
1	Energy Awareness Workshops - Provide targeting and monitoring (T&M) to inform, support and promote positive behaviour leading to efficiency changes - T&M Positive Energy Behaviour Programme	Design and Develop program in line with BEMS Condition Assessment and Upgrading. Age of Council energy infrastructure plant and equipment risks obsolescence and inefficiencies - Estates Asset Management plan to link with Energy Management Strategy for ensuring required investment is in place ahead off refurbishment, replacement and upgrading within the EMS Action Plan	2018-2019
2	New Building Performance Specification	See figure 13 for excerpt demonstrating application of a specification for an existing/new Leisure Centre Facility - Annual Energy Consumption, Fabric Enhancements (design and technology), Systems Enhancements (life cycle technology and sustainability), Housekeeping Enhancements (sustainable behaviour change)	2018/19
3	Provide robust data sets to enable deliverable strategy recommendations;	Managing Legacy Contracts and Utility Lease Issues, historical based data collection from monthly and quarterly invoices	New Energy Data Spreadsheet Operational April 18
4	Produce League Table to rank Council Estates using benchmarking with CIBSE Standards and DEC's (Buildings > 250m ²)	Completion of next round of DEC's and then analysis and review	Completed by Sept 2018
5	Develop strategic relationships with Key Energy and Water suppliers to ensure Council Energy/Water	Water Efficiency Pilot Program Opportunity with NIW	2018-2019



	Infrastructure needs are		
	being met within the		
	current contracts		
			2010 2010
6	Energy Efficiency Target &	Linked with BEMS Condition Assessment	2018-2019-
	Monitoring – targeting most	and Robust data Collection	2020
	advantageous capital		
	projects both from carbon		
	reduction and business		
	payback cost perspective		
7	Produce Low Carbon and	Design and Develop Enhanced Energy	2018-2019-
	Energy Management	Guidelines for CC&G Model Buildings	2020
	Guidelines and In House	derived from CIBSE, BSRIA, EI, BS	
	Technical Support for New	benchmarking and standards	
	Buildings/Systems to be		
	included at Business Case,		
	Feasibility, Design right		
	through to Practical		
	Completion Stages		
8	Development of Low	Design and Develop CC&G Models of	2018-2019-
	Carbon Performance	Excellence based on Guidelines	2020
	Specifications based on		
	Energy Management		
	Guidelines for New		
	Buildings and Existing		
	Building Upgrades - to be		
	included at Feasibility and		
	Design Stage and		
	continuous support through		
	to Practical Completion of		
	Project		
9	Improving Energy Security –	Design and Develop CC&G Generator	2018-2019-
	feasibility of back-up	connections that are future proofed for	2020
	generators/CHP's and	further CHP/Renewable Generators	
	connections for Key	connections	
	, Locations and Dedicated		
	Refuge Centres		
10	Competitive open Energy	Updating and Improving data for next 2	2018-2020
	Tendering providing	year round of 2016 Gas and Electric	
	competitive fixed price over	Framework for purchasing Energy - ISEM	
	appropriate time frames for	may impact positively on costs. BREXIT	
	Gas and Electric Energy	 Future impact on energy costs and 	
	Consumption	energy security unknown, liquid fuels,	
	P	natural gas and LPG costs could all	
		escalate	
		Coculate	



11	Competitive Tendering for Oils that delivers competition on pricing and quality In-House Project Team with	Current Oils Purchase Framework costs additional excess off £25k pa -new oils contract required that encourages local competition. BREXIT – Future impact on energy costs and energy security unknown, liquid fuels, natural gas and LPG costs could all escalate. Still a high dependency on fossil fuel oils for heating, machinery and transport – 39% of total energy consumed by CC&G Design and Develop CC&G Models of	2018-2019 2018-2019-
	expertise & capability to develop fit for purpose energy solutions	Excellence based on Guidelines	2020
13	In-House Energy and Water Financial Management Project Support for Business Cases	Design and Develop CC&G Models of Excellence based on Guidelines	2018-2019- 2020
14	Collaboration with other Councils and Local Universities for future delivery options for Innovative Energy Schemes (EMF, QUB and UOU, EMEC)	Establish clear Terms of Reference for Energy Management Forum	2018
15	Research and develop opportunities for Energy from Waste Projects (Micro AD Plants for Heat and Electric) for CC&G Largest Estates Energy Consumers	Restricted Connection (G59) from NIENetworks impacts on Business case	2018-2019- 2020
16	Research and develop opportunities for Energy from Waste Projects to feasibility stage e.g. large scale AD	Restricted Connection (G59) from NIENetworks impacts on Business case	2018-2019- 2020
17	Research and develop Business Case opportunities for Energy Storage from CC&G Renewable Energy Generators	Rapid Development in Storage Technology will impact on cost reduction per kW storage (VA) - rapidly changing market place keep reviewing	2018-2019- 2020
18	Reduction in Energy Purchases via installation of renewable generation technology	Installation of renewable generation technology, now severely limited by no Heat or NIROCS support or funding - investigate other funding opportunities for research and development and funded pilot schemes. Develop innovative energy projects for renewable energy sources for both heat and electric - e.g. utilise our harbours and marinas for water sourced heat	2015-2020



			1
		pumps, water turbines, tidal/wave generators	
19	Reduction in Energy Consumption via technology changes - e.g. LED lighting upgrades	Feasibility studies underway, investment and installation underway	2017-2018
20	Condition and Life Cycle Assessment of all CC&G 25 no. Building Energy Management Systems (BEMS)	4 no. suppliers of current 25 no. BEMS systems with closed comms protocols, condition assessment underway	2017-2018
21	Investigate feasibility of remote access for all 25 BEMS locations	Alignment with Item 16 and subsequent collaboration of review with IT Team to determine most economic, practical and secure option	2018-2019- 2020
22	Investigate feasibility of a remote single dashboard display for all BEMS locations	Alignment with Item 16 and subsequent collaboration of review with IT Team to determine most economic, practical and secure option	2018-2019- 2020
23	Reduction in Energy Consumption via remote T&M of 25 no. BEMS.	Alignment with Item 16 and subsequent collaboration of review with IT Team to determine most economic, practical and secure option	2018-2019- 2020
24	Investigate feasibility of Private Wire (Island Schemes) for Leisure Centres re Gas and Electricity, CHP, Solar Thermal and Solar PV for Leisure Centres	Securing partners in local willing to share cost of infrastructure development	2018-2019- 2020
25	Continued development of Coleraine Micro-grid including progressing to feasibility stage	Alignment with UOU et al and investment in feasibility stage	2018-2019- 2020
26	On-going Traditional Lamp Replacement with LED on a Defect/Repairs basis	In addition to Item 15 when traditional lamps become defective consider cost benefit of LED replacements	2018-2019- 2020
27	Key Council sites @ Riada House and Cloonavin, approved investment for emergency standby generator facilities connection	Design and Develop CC&G Generator connections that are future proofed for further CHP/Renewable Generators connections	2018-2019- 2020



20	Deat Ducia et Friel etter of	Completion of them. 7.9.9	2010 2010
28	Post Project Evaluation of	Completion of Items 7 & 8	2018-2019-
	Capital Projects against		2020
	agreed energy performance		
	- measure and report on		
	the delivery of actual		
	energy efficiencies and		
	reasons for any variances		
	deviating from expected		
	Project Design Targets		
29	Remote monitoring and	BEMS Condition Assessment and review	2018-2019-
	enhanced BEMS	precludes	2020
	incorporate into building		
	designs to provide energy		
	consumption data to		
	integrate with T&M Positive		
	Behaviour Change		
	Programme – Council large		
	sites agreed baseline for		
	Energy/Water Efficient		
	Consumption		
30	Investigate feasibility of Bio-	Slow progress on NI/Ireland Bio-	2018-2019-
	Fuel/BioGas Opportunities	Fuel/Bio-Gas Market and Infrastructure	2020
	for Leisure Centre CHP's	Development by Central Governments	2020
	and other high energy users	Development by central dovernments	
31	Review Increased waste	Independent Gas Assessment for	Report
21	inflows for improvements in	Craigahulliar Landfill Site required	received Aug
		Chaiganumar Lanumi Site required	17, review
	energy recovery from Craigahulliar Landfill Site -		on-going wrt
	determine if there is an		to CELtd
	associated increase in		proving
	landfill biogas availability		impact of future
	and energy from CHP Plant.		
	Forecasting of future		Royalty
	income through Annual		Incomes
	Royalty Payments out to		
	2032	lastellation of some shift of the	2010 2010
32	Strict Business Case and	Installation of renewable generation	2018-2019-
	Commercial Financial	technology, now severely limited by no	2020
	Assessment required for	Heat or NIROCS support or funding -	
	any future renewables	investigate other funding opportunities	
	schemes after abolition of	for research and development and	
	NIROCs support 31st March	funded pilot schemes. Develop	
	2016 for NI Heat and 31st	innovative energy projects for	
	March for everything else	renewable energy sources for both heat	
		and electric - e.g. utilise our harbours	
		and marinas for water sourced heat	
		pumps, water turbines, tidal/wave	
		generators. Inevitable Carbon Tax	



		charges be applicable to more energy	
		supplies on a baseline scale in future?	
33	Dedicated Emergency	Investment for Emergency Generator	2018-19
	Rescue Centres have	Approved and Connections to key sites	
	emergency electrical/heat		
	generation equipment,		
	generators and connections		
	available		
34	Publish Estates DEC's results	Design and Develop Web Page and	2018-19
	on Council Web page with	Energy Campaign	
	quarterly updates on Energy		
	Consumption for Energy		
	Awareness Campaign		
35	Update Capital Programme	Provide Outline Business Case	2018-19-20
	and bring awareness to		
	secure integration within		
	Capital Programme on		
	Energy Projects		
36	Collaborate with Funding	Collaborate with Funding Team for	2018-19
	Manager to identify, source	energy awareness	
	and secure funding within		
	the UK and Europe		
37	Integrate and harmonise	Collaborate with Fleet Manager on	Review
	awareness of strategic	transport objectives for energy	annually
	direction with Fleet	awareness	

Action Plan Matrix for Facilities

To signpost and enable forward planning an action plan matrix is provided which includes a list for all Council Estates Properties ranked highest to lowest consumption and the possible numerous improvements that can be achieved. Figure 13 is an excerpt which illustrates how the action plan matrix would be applied under the general headings and sub-headings. The full matrix will have 246 facilities.

General headings are;

- 1. Fabric Enhancements (design and technology lead e.g. air tightness and insulation)
- 2. Systems Enhancements (life cycle technology and sustainability)
- 3. Housekeeping Enhancements (sustainable behaviour change)



					Evce	rnt of Co		tion Di	an Matri	ix for Esta	tes in EM	15					
					EXCE		unch At			IX IUI ESLO	ILES III EIV	13					
	Causeway	Coast and Glens	Borough Cou	ncil - Energy Man	agement Strate	egy - Action Pla	n Matrix			L				··-·-·	i		
		Annual Er	nergy Consu	umption		Annu	ual Energy (Cost				i	i	i			i
Facility/Supply	k¥h Electric	Fuel Type	Fuel Quantity Litres	k¥h Heat	Total k¥h	Electric £	Heat £	'otal Cost	Colour Code								
Joey Dunlop Leisure Centre	728,758	Nat GAS	3,921,646	3,921,646	4,650,404	£ 77,808.33	£ 139,132.28	£216,940.61		L		l L	l L				
	I			Fabric Enhance	monte (doci	an and took	a lamı)				_	······	- ·-·-·-	ı.——.			<u></u>
				Fabric	inents (uesi	gii anu techi	lologyj	-		n				·			
Facility/Supply	Baseline Performance Specification	Lo v Energy Lighting	Baseline Fabric Surveys	Insulation (walls, roofs, lofts and floors)	Vindows and Glazing	Doors and Draught Lobbies	Air Tightness	Thermal Surveys	Baseline Energy Consumpti on Survey	Demand Led Ventilation (fit CO ₂ sensors)							
Joey Dunlop Leisure Centre	√	~	 Image: A second s	 Image: A second s	 Image: A second s	 Image: A second s	 ✓ 	 Image: A second s	 Image: A second s	~							[
				System	ns Enhancem	ents (life cy	cle technol	ogy and su	stainability)				Г'	·	ii		
Facility/Supply	Performance Specification	Solar Thermal	M&E Systems Schematic s Review	Solar P¥	Nat Gas (Biogas) CHP	High Efficiency Nat Gas (Biogas) Boilers	Lighting Controls	Heating Controls	Yentilation Controls	BEMS	Emergency Electrical Generation Supplies	Electrical System Surveys (Phase Imbalances, Po v er Factor Correction, Thermal Imaging)					
Joey Dunlop Leisure Centre	✓	✓	 Image: A set of the set of the	✓	×	 Image: A set of the set of the	~	 Image: A second s	 Image: A set of the set of the	✓	✓	✓		!			[
				Sy	stems Enhan	cements (lif	e cycle tech	nnology and	d sustainabi	ility)				1	i		i
Facility/Supply	Mechanical Systems Surveys (efficiency testing, thermal imaging, leakage)	Biogas Fuelling	Smart Grid	Heat Network	Large Scale Solar Thermal	Localised Energy Security (Private Vire)	Thermal Storage	Ground / Vater / Air Sourced Heat Pumps	¥ariable Speed Drives	Obsolesence Upgrade	Remote BEMS Access	Remote BEMS Connection	Anerobic Digester Plants				
Joey Dunlop Leisure Centre	<	✓	 Image: A set of the set of the	 Image: A set of the set of the	>	 Image: A set of the set of the	 Image: A set of the set of the	 Image: A set of the set of the	 Image: A set of the set of the	 Image: A set of the set of the	✓	 ✓ 	✓				
							Housekee	ping Enhan	cements (s	ustainable be	haviour chang	(e)					
Facility/Supply	Competitive Energy Tendering	Energy Awareness Workshops	New Staff Inductions	Council Energy Quarterly ¥eb Updates	Energy Funding for Innovation Projects	Publish DEC Data on Council Veb	Monitor Energy Consumpti on	Monitor Vater Consump tion	Monitor Building Usage	Direct Feedfack (smart meters)	Indirect Feedback (billing info)	Energy Audits	Energy Champions	Energy / Vater Use Feedback	Bench Marking	Goal Setting	Motivating Change Through Comparative Consumptio
Joey Dunlop Leisure Centre	✓	 Image: A set of the set of the	 Image: A second s	 Image: A set of the set of the	√	 Image: A second s	 Image: A second s	 Image: A second s	 Image: A second s	 Image: A set of the set of the	×	✓	√	 Image: A second s	 Image: A second s	 Image: A second s	~

Figure 13 Excerpt of Council Action Plan Matrix for Estates in EMS



Transport/Fleet Considerations and Objectives

Council Fleet currently has 213 no. road vehicles and 700 items of plant and machinery that are mainly fuelled by DERV.

The current Transport Fleet is broken up into several categories as described below in Table 1 each with strategic objectives to explore for reducing energy cost and emissions for Council.

Vehicle Category (includes mowing machines)	Vehicle Category	Vehicle Category	Vehicle Category
Motor cars, light vans or mowers up to 3500kg	Vehicles between 3500kg and 7500kg	Vehicles over 3500kg	Tractors
В	C1	С	F
40 no.	69 no.	87 no.	17 no.
40 110.	Strategic Ob		17 110.
Explore the feasibility for leasing "Pool" plug-in hybrid electric (PHEV) vehicles to replace an economic portion of the current Grey Fleet and small vans (Grey Fleet - Council Staff using their own vehicles for Council business purposes). This offers the opportunity to achieve savings and reduce carbon emissions for Council	Explore the feasibility for purchasing plug-in hybrid electric (PHEV) vehicles where their use is localised to within 100 transit miles per day	Explore the feasibility for retro-fitting alternative fuel kits to	Explore the feasibility of utilising Sustainable Energy Supply for Agricultural Machinery e.g. the John Deere (SESAM) prototype tractor or equivalent

Table 1: Council Fleet summarised in licence categories.



The following objectives signpost direction for 2018 with regard to the assessment of existing and future powering of the various categories of vehicles within the fleet and to update Members on the conclusions.

The Transport Strategy (delivered by the Fleet and Operations Team within Environmental Services) will review the following objectives with the various technologies and assess overall business case in terms of capability, cost and emission reductions and then report advantages of their reviews to Council. This is carried out in collaboration with the Energy Officer.

Table 2 summarises the objectives and considerations.

2018 Transport Strategy Objectives, Considerations and Conclusions				
Objective	Consideration	Annually Reviewed		
1: Assess current business case options to determine any advantage for Council with electric, hybrid or renewable technologies to power the various categories on the basis of meeting service delivery needs	Although there has been rapid development of hybrid and electric vehicle technology, these new technologies are not yet a fully economic alternative or practical to apply for each vehicle category without significant funding and infrastructure improvements ahead of any future penalty driven legislation The feasibility of replacing existing fleet vehicles with new low or zero carbon technologies will be continuously reviewed in each category class. Still a high dependency on fossil fuel oils for heating, machinery and transport – 39% of total energy consumed by Council	Collaboration and Annual Review		
2: Determine business case options such as comparing Grey Fleet Mileage Costs against Commercial Hybrid Vehicle Hire Costs for pool vehicles to determine any possible advantage/savings for Council	The life span of current battery technology for electric vehicles is approximately 5 years after which range and performance will reduce. Assess business case ahead of any future penalty driven legislation			
	The replacement cost for vehicle batteries is high. The disposal cost for electric vehicles at end of life is high due to the chemicals used in the batteries.			

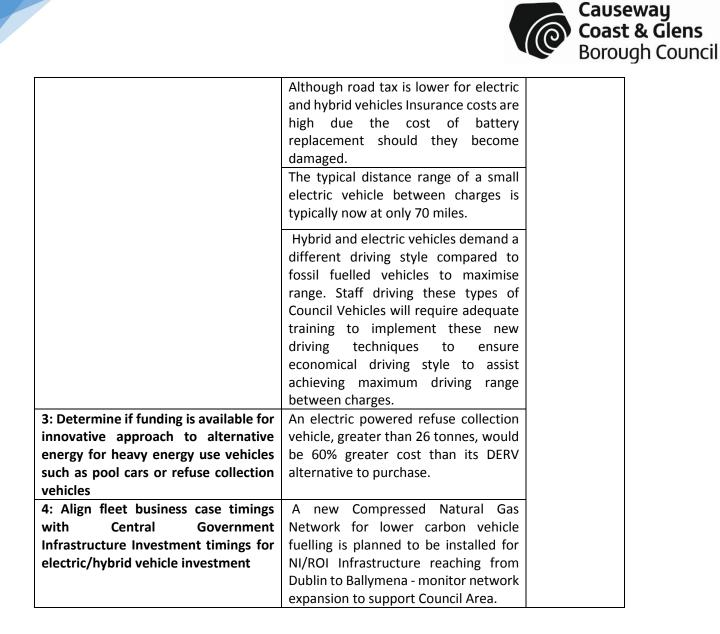


Table 2: 2018 Transport Strategy Objectives and Considerations



Appendix 3

Terms of Reference Update Dec 2023

Climate Emergency Forum CEF

Strategic Context

Council has declared a climate crisis / emergency and has acknowledged the impact it will have on people and communities in Northern Ireland and required the formation of this Climate Emergency Forum (CEF). In conjunction with providing leadership, the forum will assess, collate, report and recommend strategies to ensure that decarbonisation within <u>Councils Organisation</u> is addressed and targeted to support Governments target of zero emission by 2050 as per the 2008 Climate Change Act.

Terms of Reference (TOR)

The CEF Members shall be ES Committee Members, Council officers and external agencies / specialists when necessary. Council already have an Energy Management Strategy (EMS), which contains quantum's of energy consumption by fuel type and already compares this with central government targets as of 2015. Since the time of the EMS adoption, central government targets have changed as a result of the legislation change to the Climate Change Act 2008 which was updated in June 2019 – and thus central government legislative target is now 100% reduction of Co2 emission as opposed to the previous 80% reduction - hence the term "Net Zero".

Appendix 2 shows the flow of the TOR

The forum actions include;

- 1. Establish and approve a TOR
- 2. Establish Council & NI Executive responsibilities
- 3. Assess resource and cost impacts and agree Co2 CC&GBC emission reduction target and 5 year milestones together with KPI's with timings to track and react to decarbonisation target progress within the following SIX areas
 - Transport
 - Heating
 - Renewables
 - Smart Technology
 - Efficiency
 - Power
- 4. Agree resource inclusive of scale and scope to deliver responsibilities.
- 5. Forward recommendations for Council decision and approval
- 6. Assess and access funding responsibilities on investments including green transport (EV & Hydrogen), heating, smart technology and renewables.
- 7. Consult with NI Executive agencies to assess harmonisation to ensure scope of the CEF is complementary and not in parallel to the Executive agencies responsibilities.

- 8. Agree a reporting / communicating methodology and update programme to Council secure a decarbonisation political commitment pathway every 1yr interim updates & 5yr updates
- 9. Ensure the impending pathway to statutory legislation (published by DAERA) is met or improved upon.
- 10. To ensure climate change ethos is communicated and integrated in all Council functions and policies.
- 11. The forum shall revise and update the existing EMS and transform to the Climate Emergency Strategy (CES) from the above actions thereby securing the resource / funding necessary and the political commitment.
- 12. Chair to secure business support and forward agendas prior meetings as per agreed schedules below. Commencing Feb 2024

Membership

Climate Emergency Forum Chair (Chair of the ES Committee Meeting) ES Committee Members Council Borough Town Teams Council funding unit Council Head of Capital Works, Energy & Infrastructure Council Energy Officer Council Fleet Manager Business Support – Members Services – minutes /schedules / reports / meetings External partners (when necessary) –BEIS DAERA, LGCAN, Climate NI, NILGA, DAERA Specialist/s when required Neighbouring Councils – when necessary

Meeting Frequency

Quarterly Feb, May, August & Nov Date of first meeting Feb 2024 – date to be co-ordinated

Key NILGA – NI Local Government Association LGCAN – Local Government Climate Action Network CC&GBC – Causeway Coast & Glens Borough Council

